The most important issues faced by women and girls per country (5/5)

- All COUNTRIES								
IN %	All COUNTRIES							
Sexual harassment	51	47	48	66	56	43	53	43
Equal pay	43	42	48	21	60	45	43	41
Domestic abuse	42	41	39	42	49	45	35	42
Sexual violence	38	38	32	54	35	30	48	32
Balancing work and caring responsibilities	33	28	38	17	23	42	43	37
Physical violence	28	20	20	49	24	24	35	20
Gender stereotyping	22	18	23	22	21	23	21	23
Sexualization of women and girls in the media	22	28	29	21	19	11	15	34
Lack of women in leadership roles	21	19	25	15	31	19	19	21
Abuse on social media	14	10	14	14	15	12	11	20
Access to employment	13	9	8	14	11	23	17	7
Access to childcare	9	12	17	5	8	6	2	15
Forced/child marriage	7	5	4	8	7	3	7	11
Access to family-planning services, support for pregnant women and new mothers		12	7	7	2	11	4	6
Access to healthcare	5	11	6	5	2	3	3	4
Access to education	4	5	3	7	2	2	3	3

Question : In your opinion, which of the following are the most important issues faced by women and girls in your country?

TOP 1 PER COUNTRY







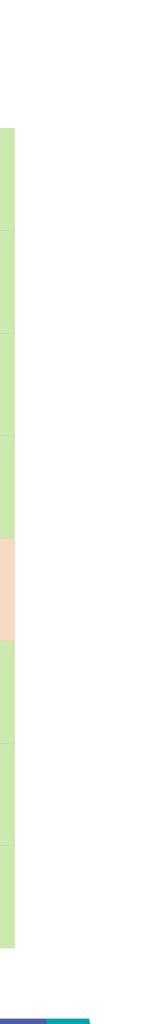
Opinion towards different statements on sexual harassment (per country)

% « Agree »	All COUNTRIES
/0 W AGREE //	COUNTRIES
When you intervene in a situation of sexual harassment in a public place, there is a risk of the harasser becoming violent towards you	× /
There is a lack of training on how to intervene to put an end to sexual harassment when we witness it	Xh
There is a fine line between flirting and sexual harassment	64
In many situations you can encounter as a witness, it is difficult to know whether there is sexual harassment or not	60
I think that most women interpret innocent remarks or acts as being sexist	46
Women are sometimes to be blamed for situations of sexual harassment due to their attitudes, behavior or appearance	41
In many situations of sexual harassment, it is best not to intervene because it could endanger the victim even more	
In most situations, the men accused of sexual harassment do not have bad intentions	26

Question : Do you agree or disagree with the following statements?

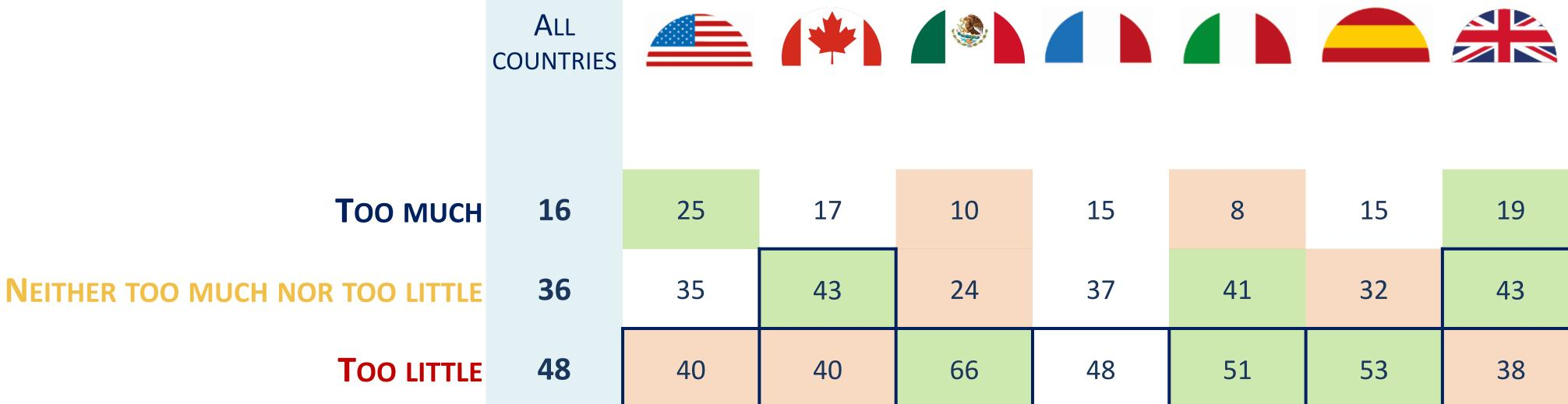


85	84	88	86	84	90	91
83	87	87	86	90	81	91
75	72	70	60	50	55	69
65	64	62	58	52	51	67
51	46	48	39	48	43	44
54	49	39	41	32	26	46
31	27	33	18	22	25	34
39	32	19	16	18	16	38





Opinion on how much people talk about sexual harassment (per country)



Question : Do you feel people talk too much/too little/neither too much nor too little about sexual harassment in your country?

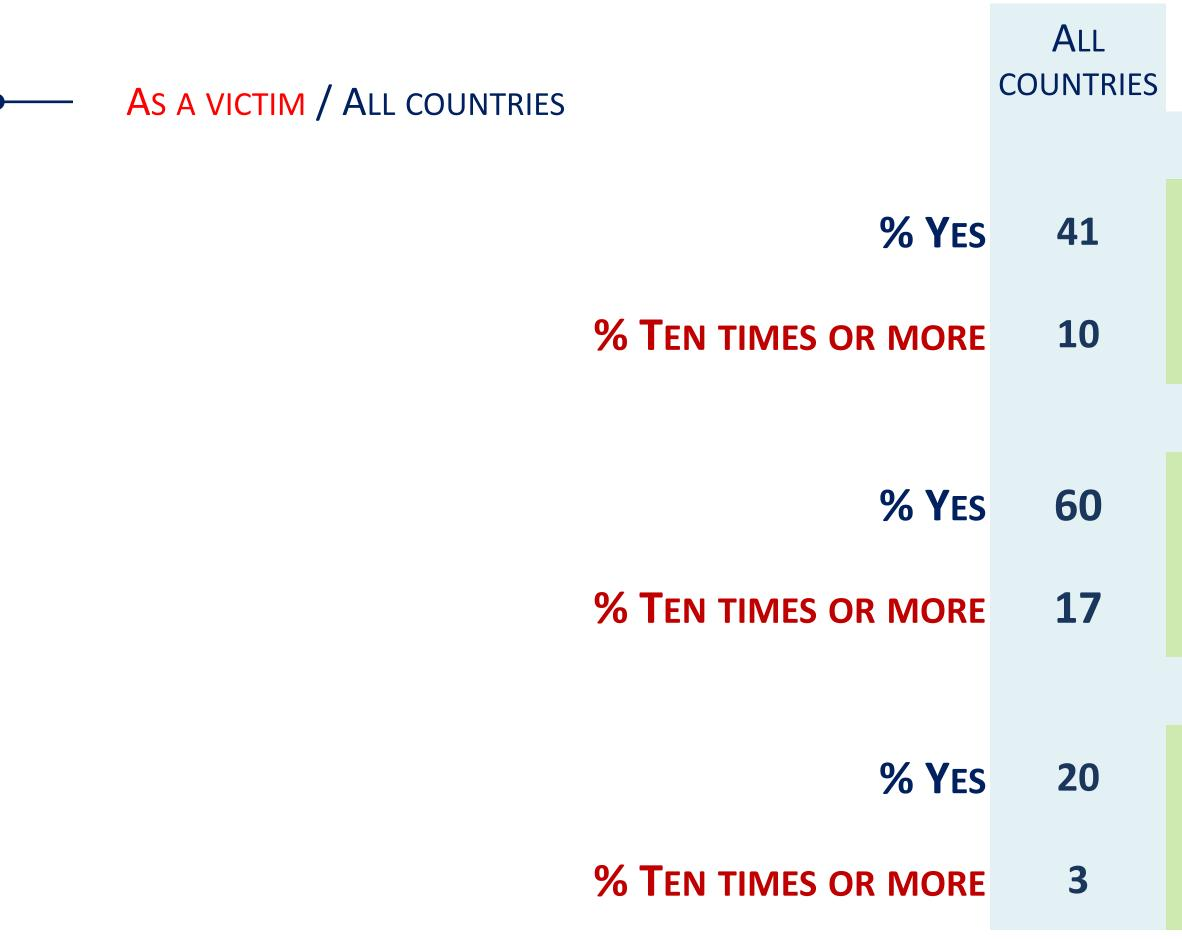
3 ©Ipsos – International survey on sexual harassment in public spaces – L'Oréal Paris – March 2019 TOP 1 PER COUNTRY

25	17	10	15	8	15	19
35	43	24	37	41	32	43
40	40	66	48	51	53	38





Personal experience of sexual harassment – as a victim (spontaneously, per country)



Question : Have you personally experienced any situation of sexual harassment in a public space (on the street, in public transportation, in a shop, in a bar, etc.)...?

©Ipsos – International survey on sexual harassment in public spaces – L'Oréal Paris – March 2019

WHOLE SAMPLE											
51	45	52	36	30	34	40					
16	11	11	9	4	9	10					
		Wo	MEN								
69	65	72	56	48	52	61					
23	20	18	13	8	15	18					
		MI	EN								
32	23	29	14	11	14	19					
8	2	2	3	2	3	3					

GAME CHANGERS



Perception of sexual harassment (per country)

ALL COUNTRIES	All							
% «Yes, IT IS SEXUAL HARASSEMENT »	COUNTRIES	<u> </u>						
Unwanted and repeated pressure for sexual favors, someone insisting that you show parts of your body you don't want to show	XY	87	90	93	90	85	89	93
Unwanted touching, hugging or kissing	87	83	88	89	91	87	89	84
Somebody exposing themselves to you in a sexual way, flashing you, or masturbating in front of you	×Д	86	88	82	84	80	81	89
Somebody hanging around you or following you with sexual intentions	80	72	78	88	84	72	83	82
Somebody showing you sexually explicit pictures that make you feel uncomfortable	65	70	71	65	65	58	55	71
Intrusive and repeated questions about your private or sex life that make you feel uncomfortable	60	69	68	62	56	41	53	70
Somebody repeatedly whistling at you, catcalling, making kissing sounds, howling or smacking lips in a sexual way	54	59	65	61	73	48	51	58
Inappropriate and unwanted sexual looks, gestures, staring or leering that make you feel uncomfortable	54	54	59	72	66	45	59	56
Somebody inappropriately and repeatedly referring to you/a woman as a girl, hunk, doll, babe or chick, somebody insulting you	56	49	56	63	65	51	61	43
Sexually suggestive or intrusive comments or jokes about your appearance, your clothing, anatomy or looks that make you feel uncomfortable		67	66	51	48	37	46	68
Someone being intrusive and insisting to know your name, phone number or any personal information, or pressuring to get a date	45	41	45	56	41	31	58	45

Question : For each of the following situations that can happen in public spaces (on the street, in public transportation, in a shop, in a bar, etc.), do you consider it is sexual harassment or not? TOP 1 PER COUNTRY





























Personal experience of sexual harassment – as a victim (detailed, per country)

All	– As a victim – All Women - % « Yes »
COUNTRI	
83	AT LEAST ONE SITUATION
5/	Inappropriate and unwanted sexual looks, gestures, staring or leering that make me feel uncomfortable
	Somebody repeatedly whistling at me, catcalling, making kissing sounds, howling or smacking lips in a sexual way
	Sexually suggestive or intrusive comments or jokes about my appearance, my clothing, anatomy or looks that make me feel uncomfortable
44	Someone being intrusive and insisting to know my name, phone number or any personal information, or pressuring to get a date
	Somebody inappropriately and repeatedly referring to me as a girl, hunk, doll, babe or chick, somebody insulting me ()
44	Unwanted touching, hugging or kissing
40	Intrusive and repeated questions about my private or sex life that make me feel uncomfortable
37	Somebody hanging around me or following me with sexual intentions
~ /	Somebody exposing themselves to me in a sexual way, flashing me, or masturbating in front of me
	Unwanted and repeated pressure for sexual favors, someone insisting that I show parts of my body I don't want to show
	Somebody showing me sexually explicit pictures that make me feel uncomfortable

Question : Have you personally ever experienced any of the following situations in a public space (on the street, in public transportation, in a shop, in a bar, etc.)?

©Ipsos – International survey on sexual harassment in public spaces – L'Oréal Paris – March 2019

TOP 1 PER COUNTRY













86	84	93	81	76	82	82
63	59	71	51	44	55	55
58	52	71	47	42	60	51
58	53	57	46	41	49	50
50	47	62	49	43	45	44
51	47	62	44	39	53	43
53	51	48	28	35	38	51
41	34	60	34	36	44	33
43	37	47	34	28	39	33
30	29	42	33	31	32	30
33	28	39	21	20	23	22
28	22	43	14	19	22	21


































Number of experiences of sexual harassment – as a

- All women •

WOMEN	10 TIMES OR MORE – IN %
	Somebody repeatedly whistling at me, catcalling, making kissing sounds, howling or smacking lips in a sexual way
IY	Inappropriate and unwanted sexual looks, gestures, staring or leering that make me feel uncomfortable
	Somebody inappropriately and repeatedly referring to me as a girl, hunk, doll, babe or chick, somebody insulting me (calling me a bitch, whore, slut, etc.)
	Sexually suggestive or intrusive comments or jokes about my appearance, my clothing, anatomy or looks that make me feel uncomfortable
	Someone being intrusive and insisting to know my name, phone number or any personal information, or pressuring to get a date
Y	Intrusive and repeated questions about my private or sex life that make me feel uncomfortable
8	Unwanted touching, hugging or kissing
6	Somebody hanging around me or following me with sexual intentions
h	Unwanted and repeated pressure for sexual favors, someone insisting that I show parts of my body I don't want to show
4	Somebody showing me sexually explicit pictures that make me feel uncomfortable
	Somebody exposing themselves to me in a sexual way, flashing me, or masturbating in front of me

Question : How many times have you experienced this or these situation(s) in

7 ©Ipsos – International survey on sexual harassment in public spaces – L'Oréal Paris – March 2019

a victim (per country) Top 1 per co									
26	22	28	16	11	26	23			
26	22	21	14	10	21	21			
26	19	19	13	12	21	20			
23	19	15	14	9	18	17			
14	11	11	10	6	10	9			
12	9	11	8	5	11	8			
14	12	5	3	3	7	13			
10	7	7	5	4	6	6			
9	6	7	4	3	5	4			
7	4	5	2	2	5	3			
3	3	3	2	2	2	2			
in a public space?									

GAME CHANGERS

Ipsos

Less than 18 y.o. when these experiences of sexual harassment happened – as a victim – per country

All	— All WOMEN
COUNTR	
	Less than 18 y.o. – In %
54	AT LEAST ONE SITUATION
	Somebody repeatedly whistling at me, catcalling, making kissing sounds, howling or smacking lips in a sexual way
	Inappropriate and unwanted sexual looks, gestures, staring or leering that make me feel uncomfortable
	Sexually suggestive or intrusive comments or jokes about my appearance, my clothing, anatomy or looks that make me feel uncomfortable
	Somebody inappropriately and repeatedly referring to me as a girl, hunk, doll, babe or chick, somebody insulting me (calling me a bitch, whore, slut, etc.)
21	Unwanted touching, hugging or kissing
	Somebody exposing themselves to me in a sexual way, flashing me, or masturbating in front of me
	Someone being intrusive and insisting to know my name, phone number or any personal information, or pressuring to get a date
16	Somebody hanging around me or following me with sexual intentions
	Intrusive and repeated questions about my private or sex life that make me feel uncomfortable
	Unwanted and repeated pressure for sexual favors, someone insisting that I show parts of my body I don't want to show
e 9	Somebody showing me sexually explicit pictures that make me feel uncomfortable

Question : How old were you when you were faced with this or these situation(s)? – Multiple answers, total >100 ©Ipsos – International survey on sexual harassment in public spaces – L'Oréal Paris – March 2019











59	54	73	45	44	52	52
31	29	41	20	17	29	27
32	29	37	19	16	23	27
30	29	29	16	17	21	22
26	22	35	17	14	25	19
26	26	27	13	16	19	22
16	16	25	17	15	17	17
20	18	26	14	10	14	14
18	17	25	14	10	17	13
15	13	21	9	8	12	11
16	14	17	8	7	9	11
10	8	20	5	7	8	7
	 31 32 30 26 26 16 10 15 16 	3129322930292622262616161116131715131614	31 29 41 32 29 37 30 29 29 26 22 35 26 26 27 16 16 25 18 17 25 15 13 21	31 29 41 20 32 29 37 19 30 29 29 16 26 22 35 17 26 26 27 13 16 16 25 17 20 18 26 14 18 17 25 14 15 13 21 9 16 14 17 8	31 29 41 20 17 32 29 37 19 16 30 29 29 16 17 26 22 35 17 14 26 26 27 13 16 16 16 25 17 14 26 26 27 13 16 16 16 25 17 15 16 16 25 14 10 18 17 25 14 10 15 13 21 9 8 16 14 17 8 7	31 29 41 20 17 29 32 29 37 19 16 23 30 29 37 19 16 23 30 29 29 16 17 21 26 29 35 17 14 25 26 22 35 17 14 25 26 26 27 13 16 19 16 16 25 17 14 25 16 16 25 17 14 25 16 16 25 17 14 25 16 16 25 17 15 17 18 17 25 14 100 14 15 13 21 9 8 12 16 14 17 8 7 9

GAME CHANGERS



Location of the last experience of sexual harassment in public space – as a victim – all situations (per country)

TO WOMEN WHO FACED ANY OF THESE SITUATIONS AS VICTIMS

	ALL COUNTRIES							
On the street	39	22	25	52	43	44	49	33
In another public place (park lots, library, public swimming pool, public sports field, cinema, live events)	21	33	31	16	16	18	13	20
In a bar/club	13	17	17	2	7	8	17	25
On the bus/tramway/metro	10	4	8	13	14	13	8	6
In a shop/mall	6	12	8	4	7	4	4	5
In my building (where I live)	5	8	6	4	3	3	3	4
In a public garden	3	1	2	5	5	4	4	3
On the train	2	1	1	1	4	5	1	3
In another means of transportation	1	2	2	3	1	1	1	1
IN THE TRANSPORTS	13	7	11	17	19	19	10	10

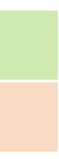
Question : Where did it happen?


9 ©Ipsos – International survey on sexual harassment in public spaces – L'Oréal Paris – March 2019 TOP 1 PER COUNTRY















Actions witness(es) undertook

IF SOMEONE INTERVENED

WOMEN

43	told the harasser to stop doing what he/she was doing
42	told the harasser to go away
24	came to me and asked about my feelings
	offered me support after it was over, such as asking if I was okay or offering to walk with me if I needed it
	created a diversion/talked to me about the weather, the time/dropped something
17	got into a verbal fight with the harasser
12	told me it was not my fault, I was not responsible
12	called the police or any other authority figure
6	hit the harasser
5	took pictures or videos or documented the behavior as it was happening
4	got into a physical fight with the harasser


Question : What did he/she/they do? Multiple answers

TOP 1 PER COUNTRY

52	58	27	41	43	40	4
43	55	28	42	45	39	5
16	16	42	28	12	30	1
20	28	19	22	9	27	2
21	18	18	7	18	12	2
20	12	22	14	19	19	1
14	14	13	13	5	12	1
10	10	25	9	6	9	1
9	9	7	3	3	2	Ę
6	10	4	7	2	4	3
7	4	5	4	2	3	3























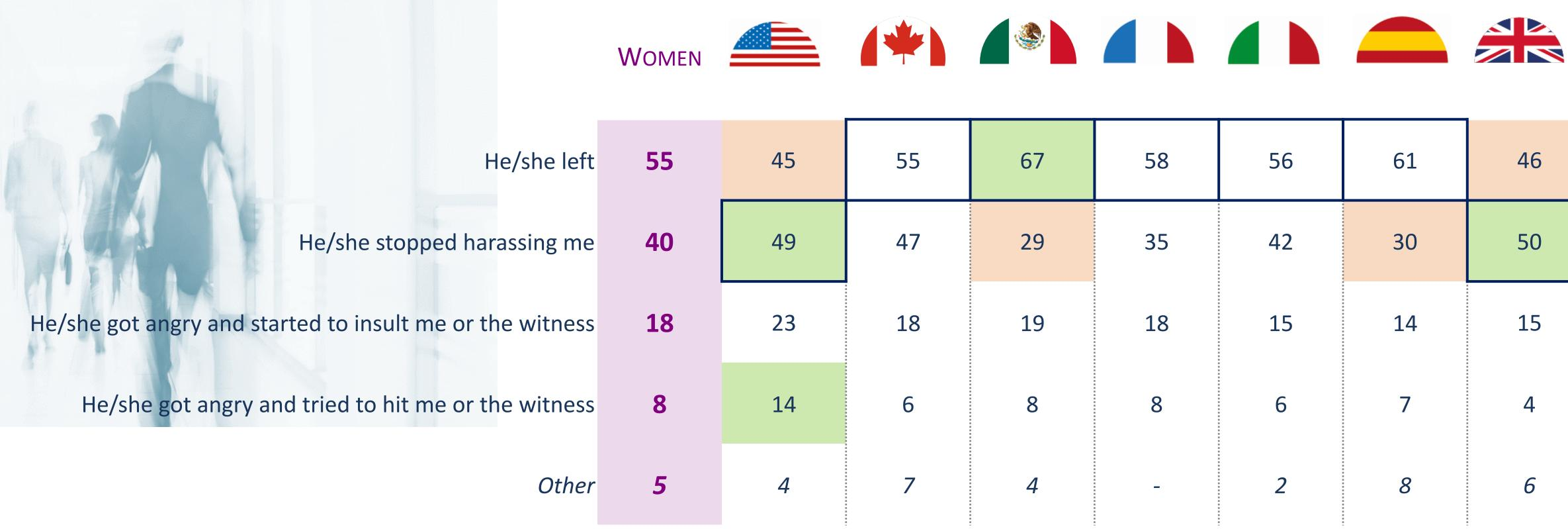






Impact on the harasser

IF SOMEONE INTERVENED



Question : How did it impact the harasser? Multiple answers


11 ©Ipsos – International survey on sexual harassment in public spaces – L'Oréal Paris – March 2019 TOP 1 PER COUNTRY

45	55	67	58	56	61	4(
49	47	29	35	42	30	5(
23	18	19	18	15	14	15
14	6	8	8	6	7	4
4	7	4	_	2	8	6

GAME CHANGERS















Feelings of the victims after the incident – per country

TO WOMEN WHO FACED ANY OF THESE SITUATIONS AS VICTIMS


	Women							
Uncomfortable	57	67	65	51	52	45	56	66
Angry	34	29	31	37	39	32	36	31
Offended	25	33	29	27	16	22	26	24
Scared	24	20	20	39	22	21	26	19
Vulnerable	22	20	25	24	17	17	22	30
Anxious	19	21	21	14	22	17	18	24
Disturbed	19	25	24	10	22	26	10	15
Ashamed / humiliated	17	13	14	27	15	16	20	10
Lonely	7	2	3	8	18	8	10	2
Physically ill / sick	5	8	7	4	1	1	5	7
Flattered	2	5	3	-	1	2	2	5


Question : How did you feel as a result of the incident? (Multiple answers)

TOP 1 PER COUNTRY















Actions undertook by the victims after the incident – per country

TO WOMEN WHO FACED ANY OF THESE SITUATIONS AS VICTIMS

	All Women							
Talked to a friend/loved one	52	45	52	45	61	53	59	51
Avoided a specific area	38	44	43	46	29	34	30	41
Carried something to defend myself (a weapon, tear bomb, pepper spray, knife, etc.)	11	16	7	19	15	7	7	3
Chose different transportation	7	5	7	11	6	9	6	5
Reported the incident to authorities	6	9	6	8	4	4	4	7
Changed the way I look, my appearance	5	6	5	8	4	5	3	5
Talked to a counselor	3	6	4	4	1	2	3	2
Posted about it on a social network	3	4	1	5	2	2	4	1
Took self-defense classes	3	3	3	5	1	2	2	2
Went to a doctor	1	2	1	1	1	1	2	1

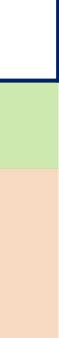
Question : And what did you do as a result of the incident? (Multiple answers)

13 ©Ipsos – International survey on sexual harassment in public spaces – L'Oréal Paris – March 2019

TOP 1 PER COUNTRY











Impact of situations of sexual harassment on the victims' day life, attitudes and self-esteem – per country

TO WOMEN WHO FACED ANY OF THESE SITUATIONS AS VICTIMS

Strong Impact – In %	All WOMEN							
My behavior	36	37	37	51	38	29	31	27
My confidence	35	32	34	52	33	31	33	29
My self-esteem	34	33	34	51	38	22	29	28
My relationships with others	26	24	25	36	27	23	24	17
My love life	22	23	20	35	19	15	23	14
My sex life	21	22	20	37	16	16	20	13
My professional life	18	21	19	30	11	14	17	13

Question : How have these situations impacted the following things? (we talk about all situations you experienced, not only the last one)

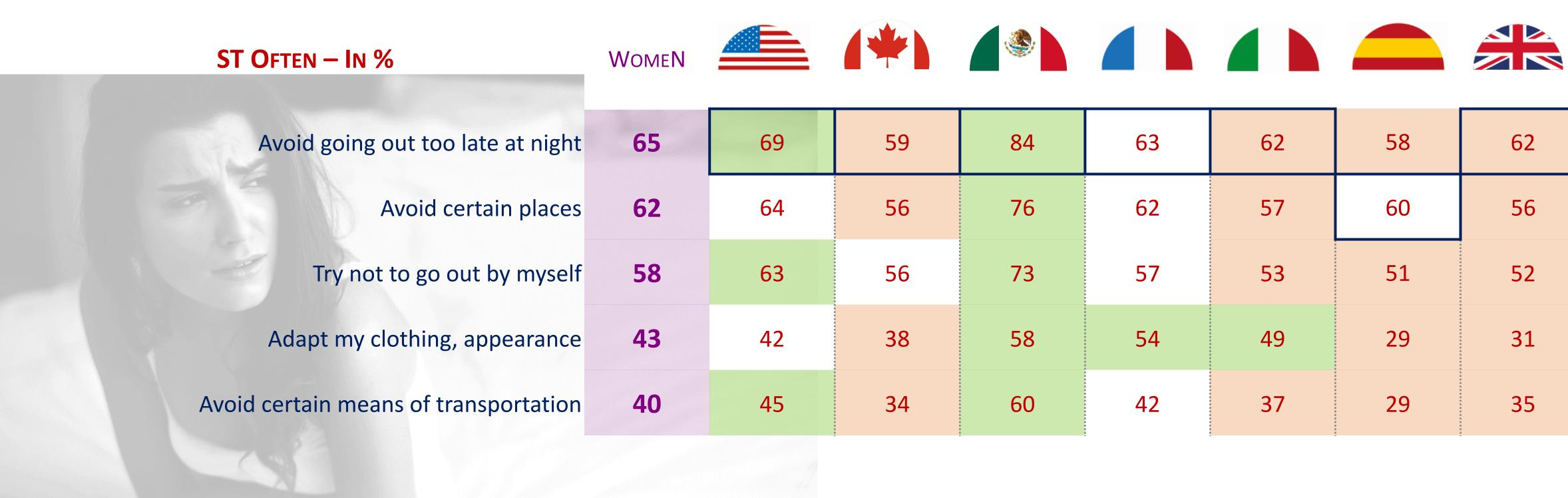
TOP 1 PER COUNTRY





What women do to avoid situations of sexual harassment in public spaces – per country

ALL WOMEN



Question : Do you do the following things to avoid these types of situations in public spaces (on the street, in public transportation, in shops, in bars, etc.)?

TOP 1 PER COUNTRY

69	59	84	63	62	58	62
64	56	76	62	57	60	56
63	56	73	57	53	51	52
42	38	58	54	49	29	31
45	34	60	42	37	29	35







Intervention of witness(es) in the last experience of sexual harassment – as a witness – per country



	All COUNTRIES							
Yes, I did	24	31	27	24	23	20	22	21
YES, ANOTHER/OTHER PERSON/ PEOPLE DID	19	20	19	24	15	17	20	19
No	60	54	57	56	64	66	62	63
ST YES	40	46	43	44	36	34	38	37

Question : Did someone intervene? (Multiple answers)

16 ©Ipsos – International survey on sexual harassment in public spaces – L'Oréal Paris – March 2019





Feelings of the witnesses who intervened after the incident – per country

• TO WITNESSES WHO INTERVENED

ENED	All Countries								
	COUNTRIES								
Relieved	44	44	48	45	48	39	44	37	
Proud	31	30	32	37	27	25	33	29	
Self-confident	24	25	20	33	15	20	30	22	
Нарру	16	22	26	11	12	10	7	18	
Anxious	15	22	16	11	7	16	12	18	
Disturbed	15	17	16	10	21	18	8	15	
Optimistic	14	15	13	20	7	12	11	14	
Sad	11	11	12	7	16	7	15	12	
Scared	11	9	10	16	9	8	13	11	
Exhausted	7	10	7	3	7	5	7	13	
Pessimistic	5	7	5	1	8	2	5	9	
Depressed	4	6	1	3	9	1	5	6	

Question : How did you feel after you intervened?

17 ©Ipsos – International survey on sexual harassment in public spaces – L'Oréal Paris – March 2019 TOP 1 PER COUNTRY





Reasons of non-intervention – per country

TO WITNESSES WHO DID NOT INTERVENE

	All Countries							
I did not know what to do	29	24	32	33	34	22	28	26
The target did not look that upset	27	27	26	21	22	33	34	27
I thought it was no big deal, there was no need to intervene, it did not seem that bad		20	20	11	24	40	24	21
Someone else intervened	17	18	20	17	15	14	15	19
I was scared, I thought it was too risky for myself		17	16	21	22	11	13	19
I thought it would make it worse	16	19	14	14	14	11	16	20
Other people were ignoring it too	8	7	8	7	8	8	9	10
I thought someone else would intervene	6	4	6	10	7	4	4	5
I did not want to look stupid	4	6	3	2	3	3	3	5

Question : Why did you not intervene?

TOP 1 PER COUNTRY









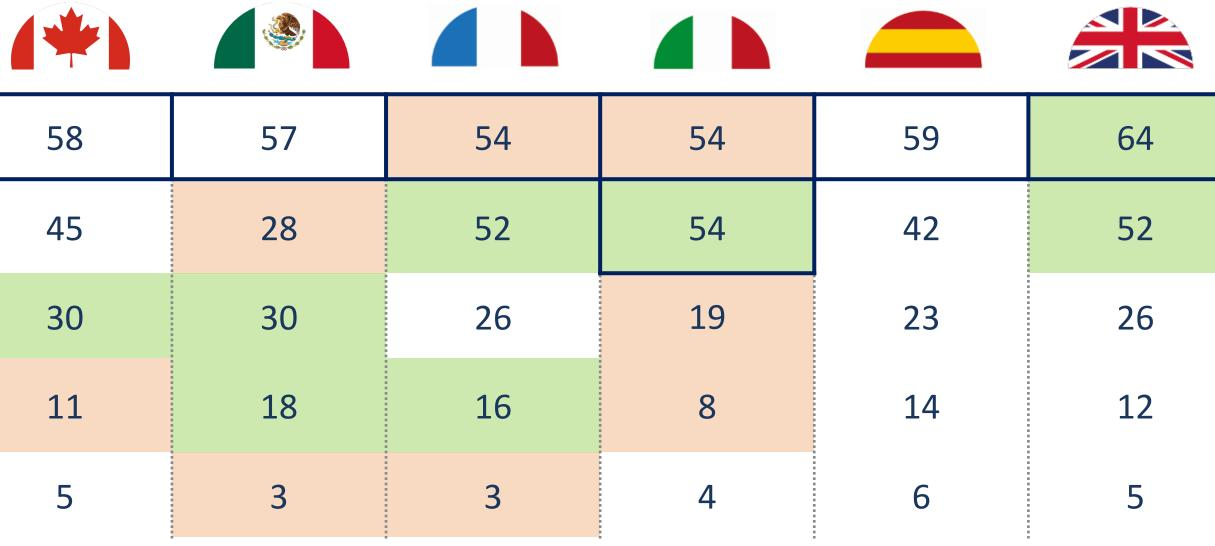
What could have led the witnesses who did not intervene to do something – per country

TO WITNESSES WHO DID NOT INTERVENE

	All Countries		
If the victim had asked for my help	57	54	
If it had been more serious	44	45	
If I had known what to do	25	22	
If someone else had done something	13	10	
Nothing	5	7	

Question : What could have led you to do something? (Multiple answers)

19 ©Ipsos – International survey on sexual harassment in public spaces – L'Oréal Paris – March 2019 TOP 1 PER COUNTRY



GAME CHANGERS



Feelings of the witnesses who <u>did not</u> intervene after the incident – per country

TO WITNESSES WHO DID NOT INTERVENE

	ALL COUNTRIES							
Angry	30	24	24	40	36	21	33	25
Disturbed	19	28	26	13	23	17	11	16
Frustrated	18	21	20	24	11	8	19	19
Regretful	17	15	19	14	13	36	6	16
Puzzled	15	9	10	22	19	19	20	8
Sad	14	14	19	11	13	9	17	18
Indifferent	14	19	19	9	7	12	14	21
Shameful	11	10	10	12	13	7	19	9
Anxious	11	9	9	10	9	18	9	11
Scared	9	7	7	15	10	6	9	6
Pessimistic	5	4	5	4	8	5	4	5
Low self-esteem	4	4	3	2	8	2	3	3
Depressed	3	4	4	3	3	2	3	3
Amused	2	3	2	1	1	1	1	3

Question : How did you feel afterwards?

20 ©Ipsos – International survey on sexual harassment in public spaces – L'Oréal Paris – March 2019 TOP 1 PER COUNTRY



